# **WSK**

Single shot timer (leading edge) 16A.

Control contact is required to perform this function, Supply connection between (A1) and (A2) must be continuous. On closure of the control contact between (A1) and (B1) the relay will energize and time out period starts to run, on completion of the time out period the relay will de-energize. Activation of the control contact during the time out period has no effect. The relay drops out and timer resets automatically if the supply voltage is removed.

# 0000 |18| |15|16| B1|A1|



# **General** specifications

- Main Standards: IEC 61812-1, IEC 61000-6-2, EN 50178
- Additional standards: IEC 61000-4-2, IEC 61000-4-3, IEC 61000-4-4, IEC 61000-4-5 Width: 24 mm
- Protection class open air: IP20
- Self-extinguishing plastic housing UL V0 acc IEC 529
- Mounting position: on DIN-rail TS 35 according to EN 50022
- Mounting position: vertically
- Terminal: acc IEC 60947-7-1, IEC 60998-1
- Terminal Capacity:1x4mm<sup>2</sup> without multicore cable end

1x0.5 to 2.5mm2 with/without multicore cable end

#### Display

- Power on: LED green (Un) Indicates of supply voltage
- Relay energized: LED red (R) indicates of relay energized.

# **Incoming supply circuit**

- Supply voltage: Refer to ordering information
- Supply tolerance: ± 10%
- Incoming Supply terminals: A1 (+) A2 refer to table below.
- Rated power consumption: 2 VA
- Rated frequency for as voltage: 48 to 63 Hz
- Duty cycle: 100%
- Reset time: 30 ms
- Drop off voltage: ≥ 20% of nominal voltage.

# **Incoming control circuit**

- Control supply terminals: A1 B1
- Loadable: NO
- Maximum cable length: 20 mtr
- Trigger level (sensitivity): Automatic adaptation from timer supply.
- Min duration control pulse length: 100 ms

# **Output circuit**

- Relay: 1 C/O
- Rated voltage: 250 Vac
- Switching capacity ac:  $16A / 250V COS\phi = 1$
- Switching capacity dc: 3A 30 Vdc
- Max switching capacity ac: 16 A
- Mechanical life: 1 x 10<sup>6</sup> operations

#### Accuracy

- Base accuracy at min. and max scale: ±1%
- Adjusting accuracy: <5% of max scale value
- Repetition accuracy under constant condition: <0.5% (as % of full range)
- Voltage influence: No
- Temperature influence: < 0.01% / °C</li>

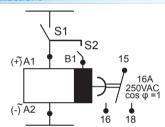
# **Environmental conditions**

- Permissible ambient temperature: -25°C....+55°C
- Storage temperature: -25°C....+70°C
- Transport temperature: -25°C....+70°C
- Relative humidity (acc. IEC 721-3-3 CLASS 3K3): 15% to 85%
- Vibration resistance (acc. IEC 68-2-6): 10 TO 55 H

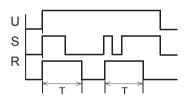
#### **Dimensions & weight**

- Height: 89 mm
- Depth (excl. DIN-profile): 65 mm
- Weight: 83 gram

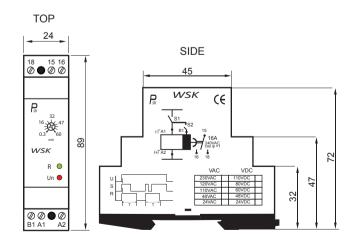
# Connections



# **Function**



# Dimensions



# Ordering information



VAC	VDC
230VAC	110VDC
120VAC	80VDC
110 VAC	60VDC
48VAC	48VDC
24VAC	24VDC
12VAC	12VDC





